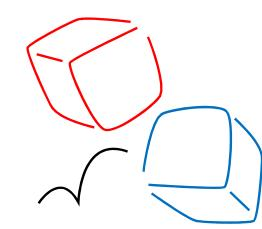
## Roll a Sentence

## How to PREP:

- 1. Print the pocket cube inserts onto cardstock & cut out.
- 2. Print off the recording sheet (p. 2 of this file).
- 3. Place 6 "Who?" inserts into one of the pocket cubes.
- 4. Place 6 "Did What?" inserts into another pocket cube.



## How to PLAY:

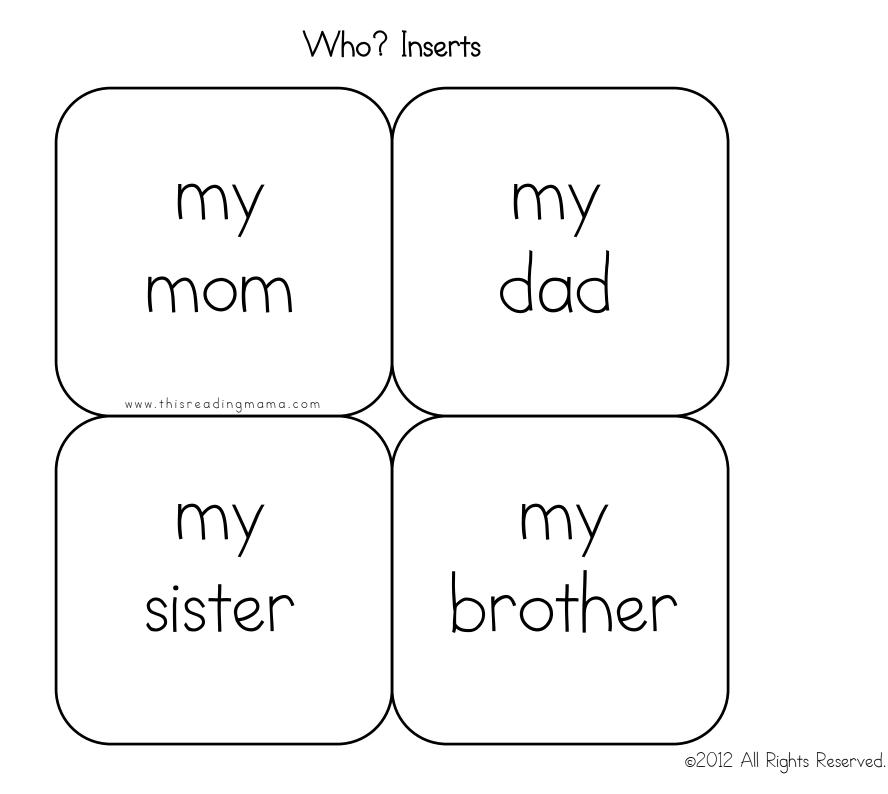
- 1. Learners roll the "Who?" cube and write it on the line beside the "Who?" on the recording page.
- 2. Learners roll the "Did What?" cube and write it on the line beside "Did what?"
- 3. At the bottom of the recording sheet, learners combine the "Who?" and "Did what?" together in a complete sentence sentence, remembering that a complete sentence also needs a capital letter and punctuation at the end.

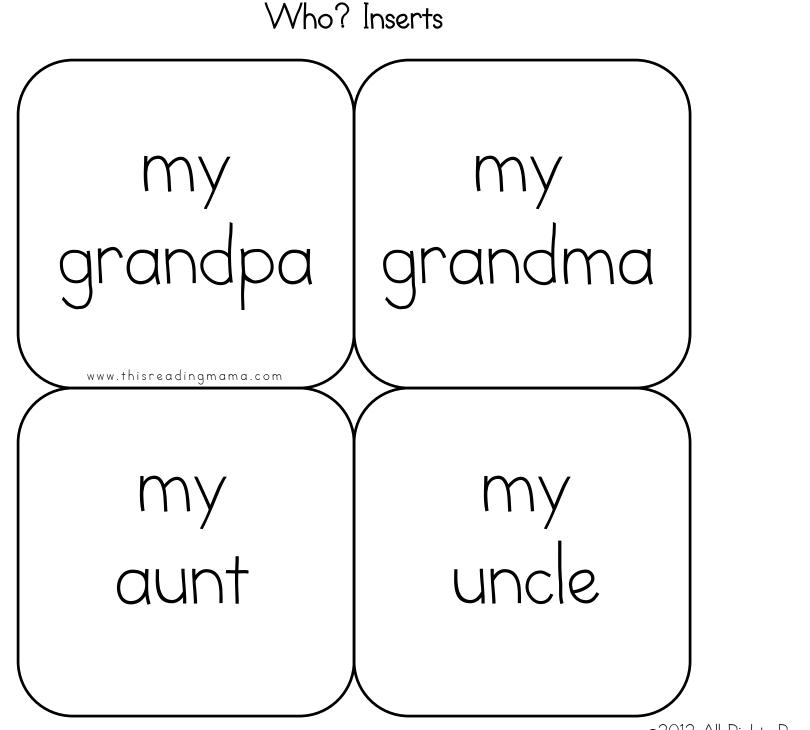
## See this activity in action on the blog: HERE.


Terms of Use: This printable pack was created for you to use at home with your child(ren) or with multiple children in *your* classroom or tutoring setting. Please *do not* share this PDF between classroom teachers, sell, host, reproduce, giveaway, or store on any other site (including a blog, Facebook, 4Shared, Dropbox, Amazon Inspire, etc.). Thank you!

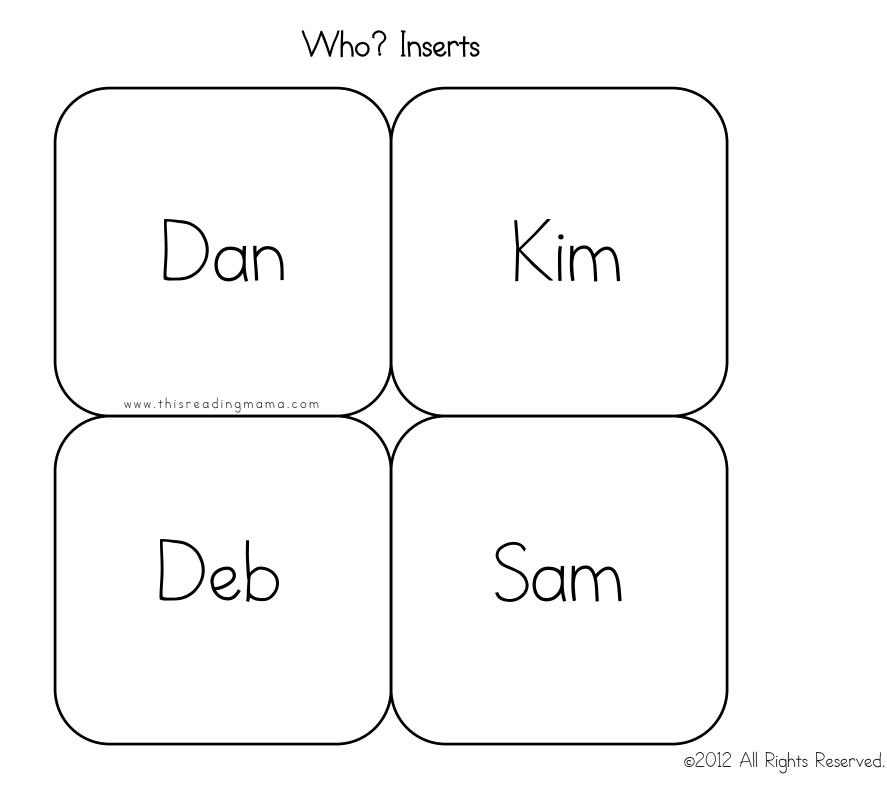
www.thisreadingmama.com

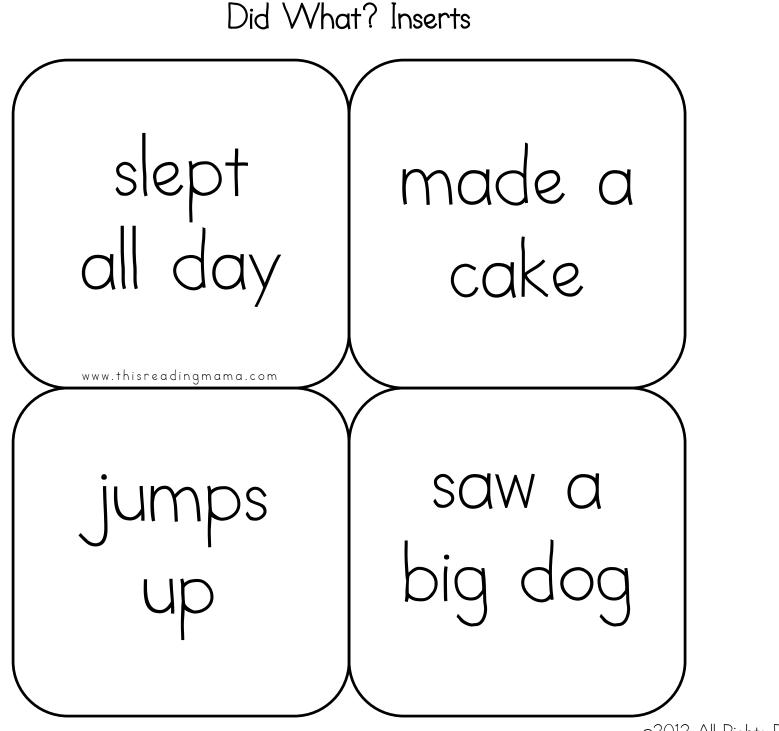
Roll	a Sentence	
Who?		-
Did what?		—  —
Write Who? + Did what? in a <i>complete</i> sentence.		
		-
		-
• • • • • • • • • • • • • • • • • • •	www.thisreadingmama.com	•••••



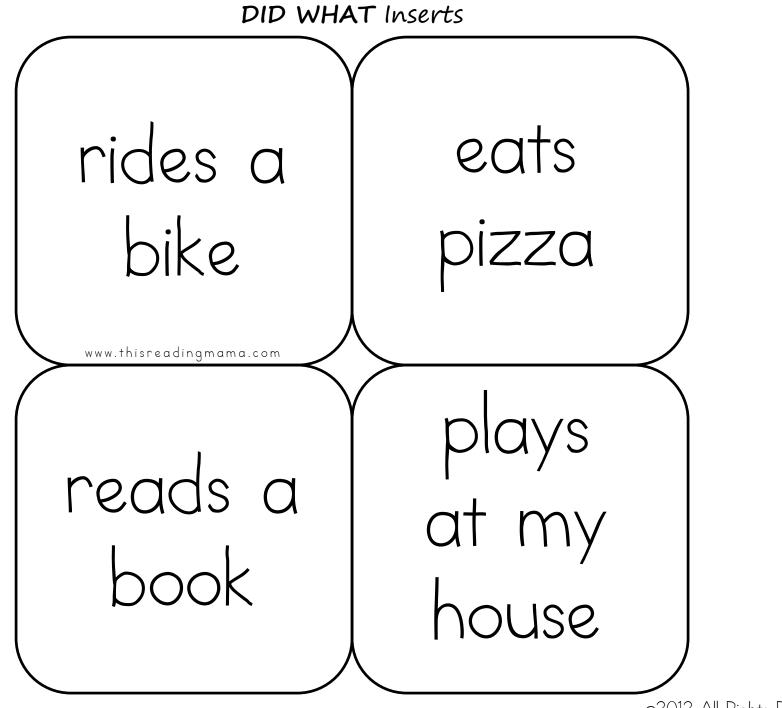








Did What? Inserts plays outside digs a big hole www.thisreadingmama.com laughs at made my jokes the bed ©2012 All Rights Reserved.



Did What? Inserts

