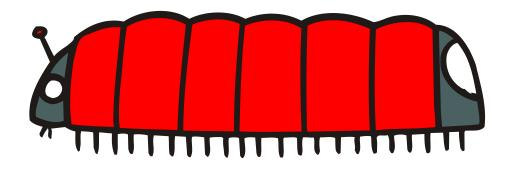
Caterpillar Colors

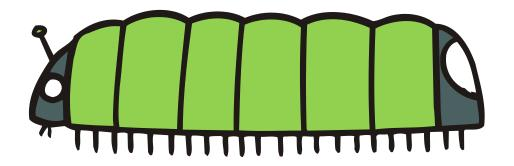
www.thisreadingmama.com

Updated Spring Pre-K/K Pack Print and Read Version Sight Words: the, is

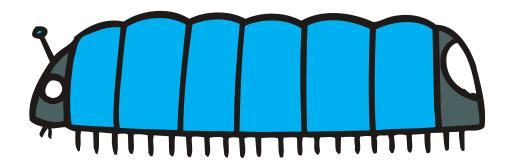
Created by Becky @ thisreadingmama.com @2014 All Rights Reserved.



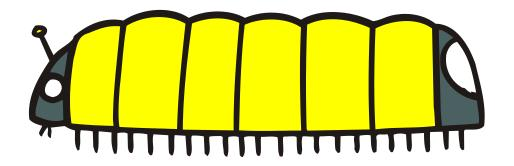
The caterpillar is red.



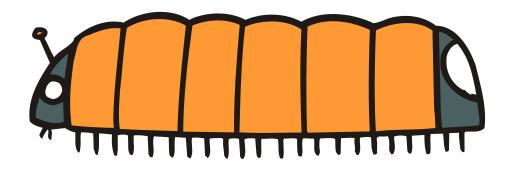
The caterpillar is green.



The caterpillar is blue.



The caterpillar is yellow.



The caterpillar is orange.



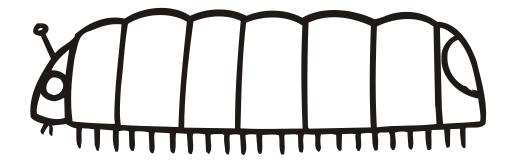
The caterpillar is a butterfly!

Caterpillar Colors

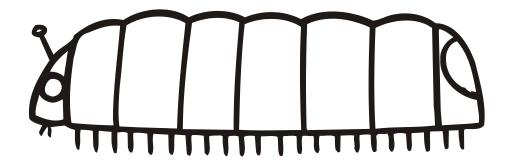
www.thisreadingmama.com

Updated Spring Pre-K/K Pack Read and Color Version Sight Words: the, is

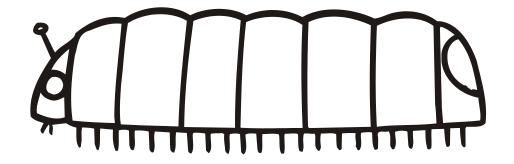
Created by Becky © thisreadingmama.com ©2014 All Rights Reserved.



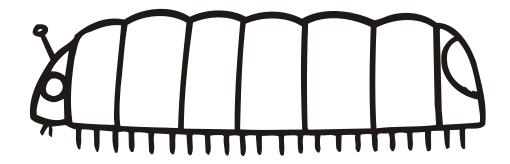
The caterpillar is red.



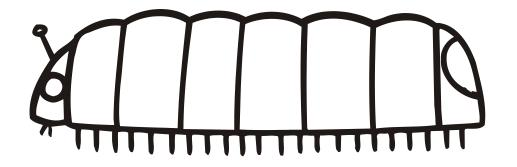
The caterpillar is green.




The caterpillar is blue.



The caterpillar is yellow.




The caterpillar is orange.

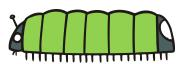


The caterpillar is a butterfly!

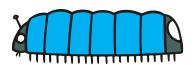
The caterpillar is red.



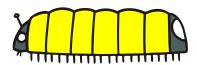
The caterpillar is green.



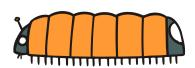
The caterpillar is blue.



The caterpillar is yellow.



The caterpillar is orange.



The caterpillar is a butterfly!

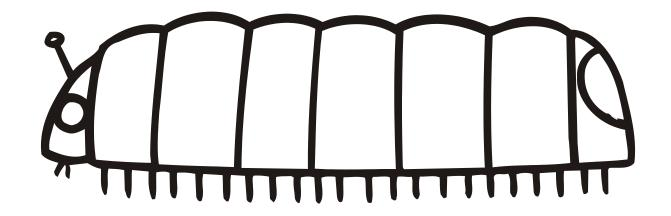


Caterpillar Colors

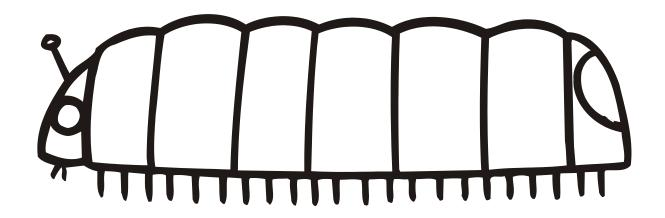
www.thisreadingmama.com

Updated Spring Pre-K/K Pack Read and Color Early Emergent Version Sight Words: the, is


Created by Becky @ thisreadingmama.com @2014 All Rights Reserved.




Red caterpillar.



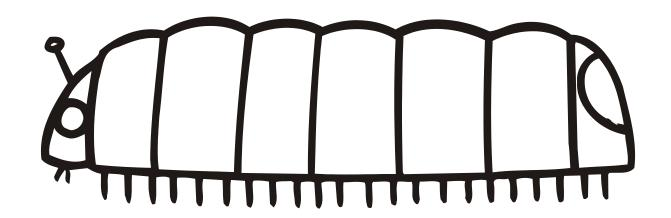
Green caterpillar.




Blue caterpillar.




Yellow caterpillar.



Orange caterpillar.



A butterfly!



Updated Spring Pre-K/K Pack ©2014 All Rights Reserved. <u>www:thisreadingmama.com</u>

Caterpillar Color Word Matching

Match the color word with the correct caterpillar.

- *Version 1: Color words are in color to provide extra support
- *Version 2: For older preschoolers/Kinders; color words are in black

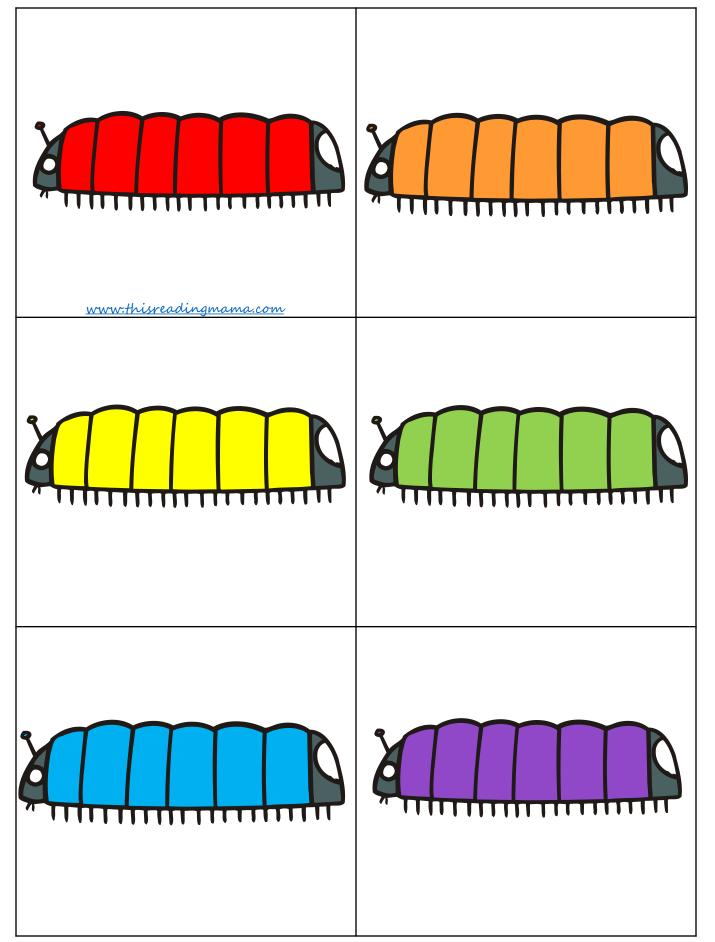
Version 2

Version 2

red

red

red



red	orange
yellow	green
blue	purple

red	orange
yellow	green
blue	purple

Roll-a-Rhyme

Spring Version

Prep Work:


Print off pictures onto <u>cardstock</u>, cut out, and insert into photo stacking cubes. If you do not have cubes, you can purchase them from <u>www.amazon.com</u> or make your own with dice with a cardboard box (such as a Priority Mail box). You can also adapt this activity without cubes.

How to Play:

Players take turns rolling the two dice. Players say the name of the objects on the dice and tell if they rhyme or not. If you'd like, you could keep score with each correct answer given; with players getting an extra turn when they roll a rhyme!


Picture Key:

1st Die- bee, nest, kite, pot, sun, frog 2nd Die- tree, rest, right, not, run, log





Updated Spring Pre-K/K Pack © 2014 All Rights Reserved. www.thisreadingmama.com


Springtime Roll-a-Rhyme




Springtime Roll-a-Rhyme





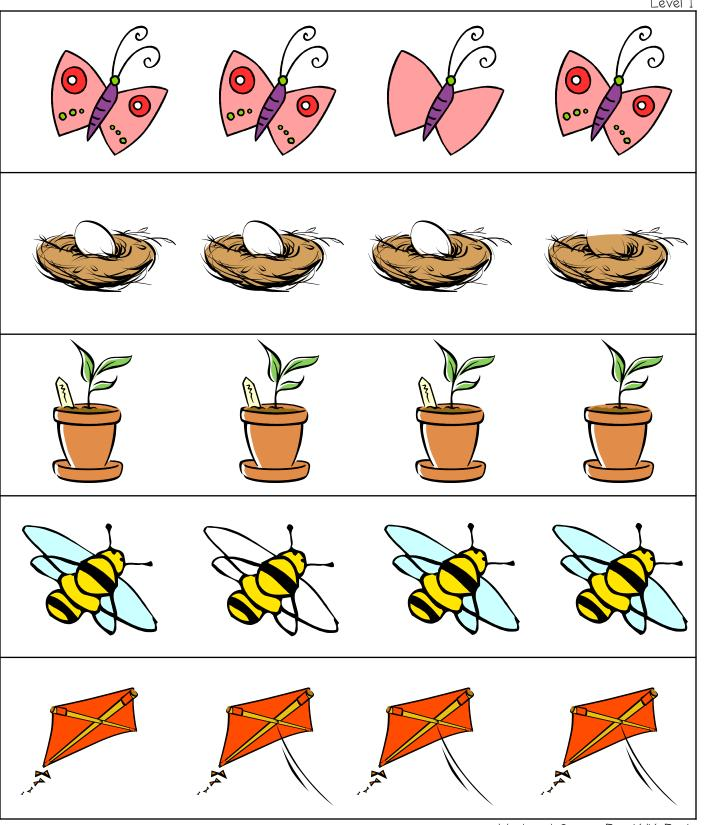




Which One is Different?

Can you find the picture that is different than the rest?

Level 1



Updated Spring Pre-K/K Pack ©2014 All Rights Reserved.

Which One is Different?

Can you find the picture that is different than the rest?

Level 2

