
# Do You See?


www.thisreadingmama.com

Resurrection Pre-K/K Pack Print and Read Version Sight Words: do, you, see, the

Created by Becky @ thisreadingmama.com ©2014 All Rights Reserved.



Do you see the soldier?




Do you see the thorns?




Do you see the nails?



Do you see the cross?



Do you see the tomb?




Do you sée Jesus? He is alive!

# Do You See?


www.thisreadingmama.com

Resurrection Pre-K/K Pack Read and Color Version **Sight Words**: *do, you, see, the* 


Created by Becky @ thisreadingmama.com @2014 All Rights Reserved.



Do you see the soldier?



Do you see the thorns?



Do you see the nails?



Do you see the cross?



Do you see the tomb?



Do you sée Jesus? He is alive!

# Do You See?


www.thisreadingmama.com

Resurrection Pre-K/K Pack Read, Cut and Paste Version Sight Words: do, you, see, the

Created by Becky @ thisreadingmama.com ©2014 All Rights Reserved.

Do you see the soldier? Do you see the thorns?

Do you see the nails? Do you see the cross? Do you see the tomb? Do you see Jesus? He is alive!





Do you see the soldier?



Do you see the thorns?



Do you see the nails?



Do you see the cross?




Do you see the tomb?



Do you see Jesus?

He is alive!





### Cross Poke Page

#### How To Use:


- \*Print the cross poke page onto regular copy paper.
- \*Place on top of carpet.
- \*Using a toothpick or push pin, poke holes along the outline of the cross.
- \*Place on a window and let the light shine through!

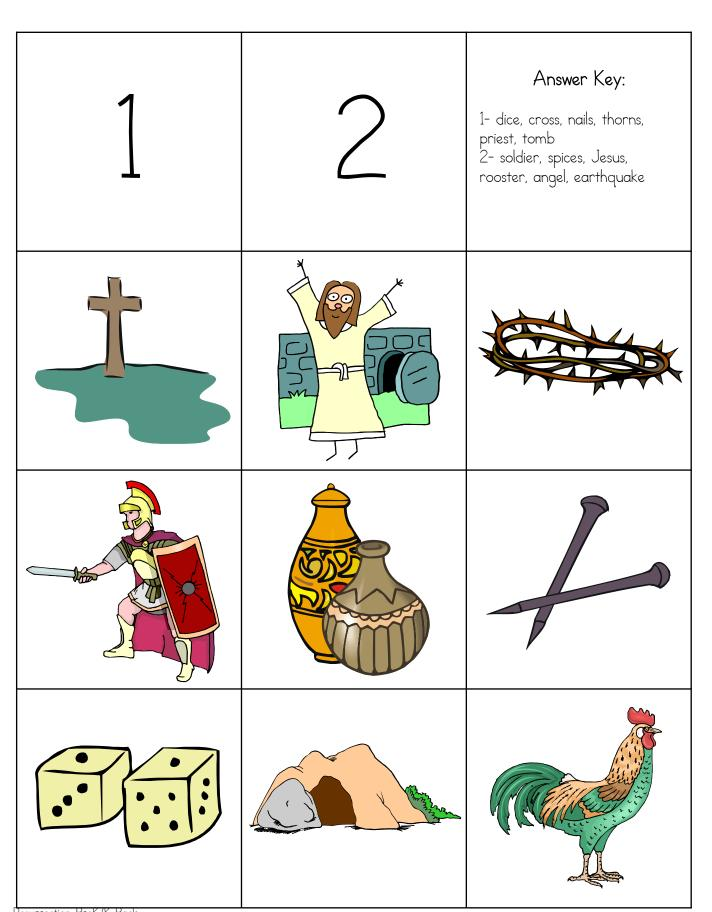
#### Variations:

- \*Tape a piece of construction paper under poke page and poke through both pieces. When finished poking holes, remove poke page and place the construction paper cross on a window to let the light shine through!
- \*Place in a plastic sleeve protector and trace the cross with dry erase markers.
- \*Stick Easter-themed stickers all along the outline of the cross.



Resurrection Pre-K/K Pack ©2014 All Rights Reserved. <u>www.thisreadingmama.com</u>





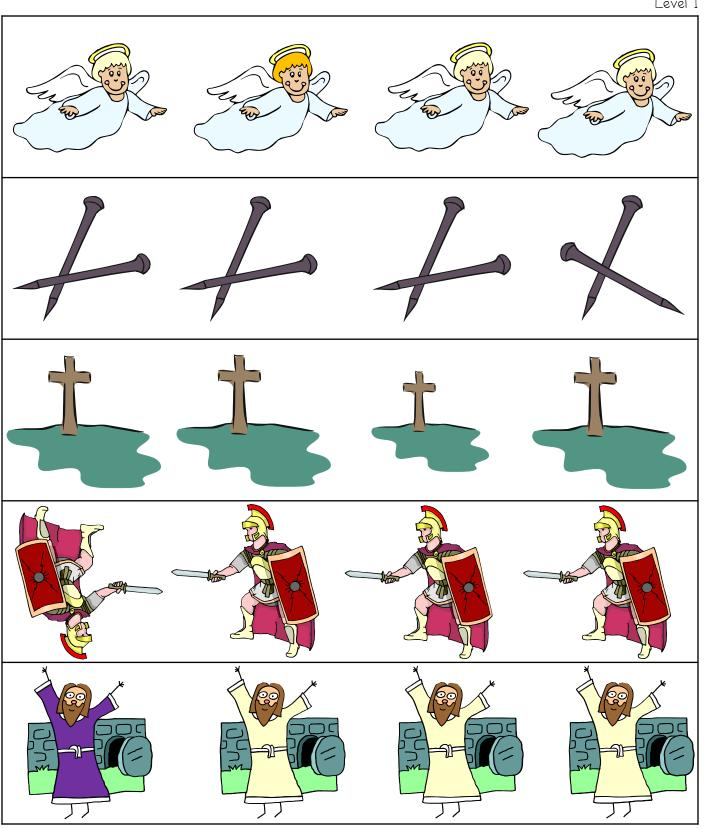
Syllable Sorting-Sort the pictures under  $1\ \mathrm{or}\ 2$ , depending on the number of syllables in the word.



### Which One is Different?

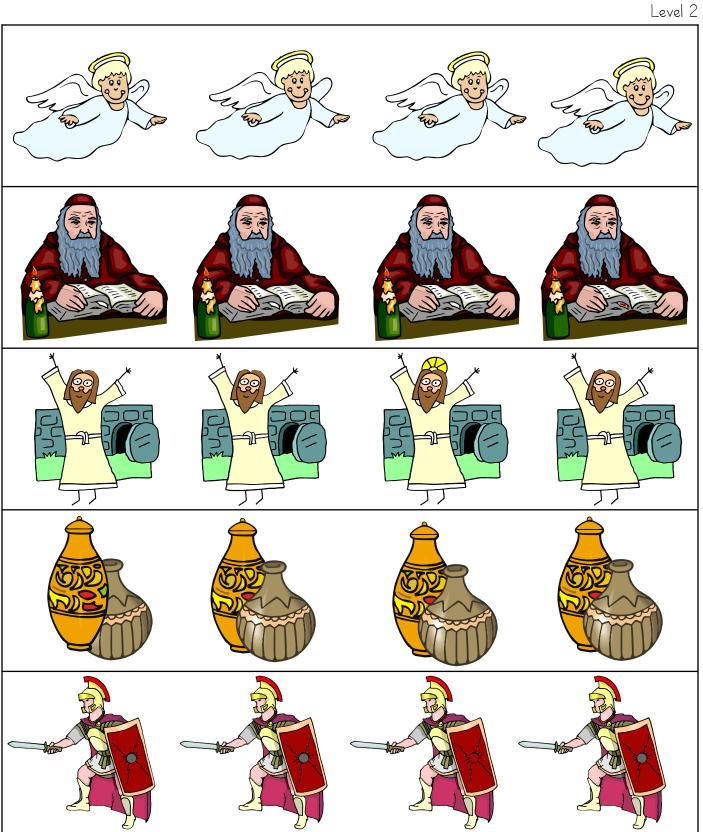
Can you find the picture that is different than the rest?

Level 1



### Which One is Different?

Can you find the picture that is different than the rest?




Print onto cardstock, cut apart and laminate.


The child picks a number then finds the number in the resurrection picture and covers it.


Use with pages 24-27 of this PDF.


Use with pages 24-27 o	2	3	Ц
5	6	7	8
q	10	11	12
13	14	15	16
Programment on Program Program	18	19	20


Resurrection Pre-K/K Pack ©2014 All Rights Reserved.




















www.thisreadingmama.com