

These Rainbow Roll & Write pages are such a simple, NO PREP way to get kids practicing sight words!

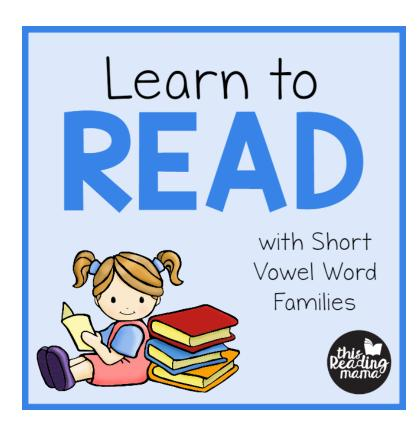
Included in this pack are 26 different sight words from Reading the Alphabet, which are review words with Learn to Read. Just roll and rainbow write each word for some extra practice!

A star (*) is provided at the starting point for each letter to encourage correct letter formation.

Terms of Use: This free printable pack was created for you to use at home with your child/students or with multiple children in a classroom/tutoring setting. Please do not sell, host, reproduce, giveaway, or store on any other site (including a blog, Facebook, 4Shared, Dropbox, etc.). Thank you!

this Reading mama

You Might Like




Sight Word Rainbow Roll & Write pages are used in my short vowel word family curriculum, Learn to Read. Each lesson of Learn to Read also contains review words from Reading the Alphabet, a reading curriculum designed for early readers. The Rainbow Roll & Write pages included in this set come from Reading the Alphabet and are a great for a quick review of the sight words, if needed.


Read more about LEARN TO READ!

You can also find the newest packs at: This Reading Mama's Shop Teachers Pay Teachers Store





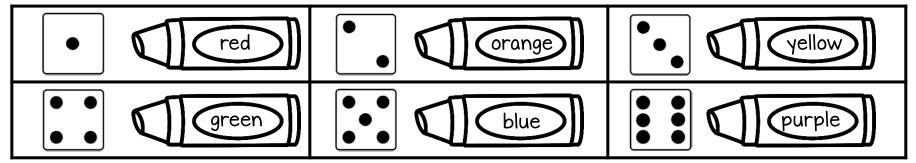









Roll a die.



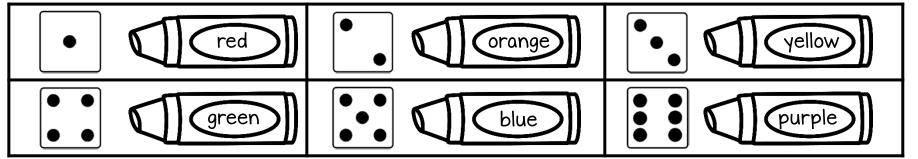
Write the word in the color that you rolled. Repeat.




@www.thisreadingmama.com





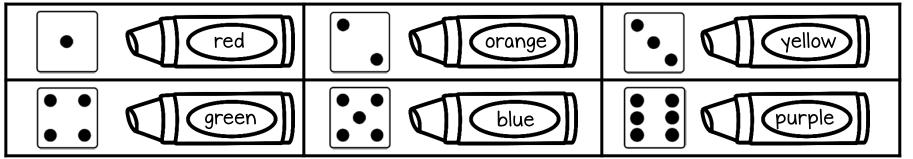




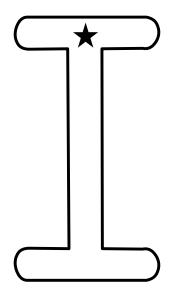




Roll a die.




Write the word in the color that you rolled. Repeat.



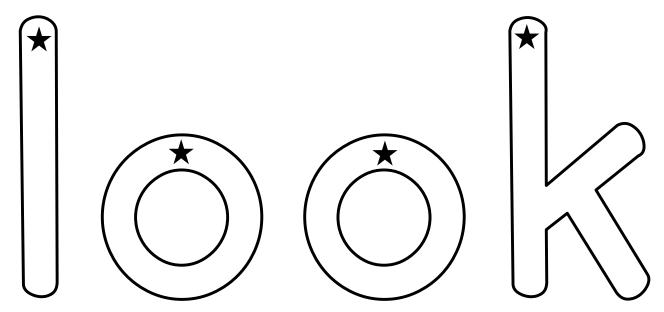




Roll a die.



Write the word in the color that you rolled. Repeat.

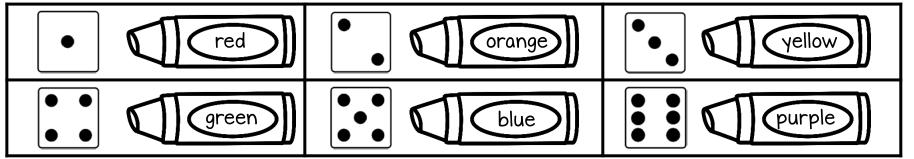


©www.thisreadingmama.com






Roll a die.



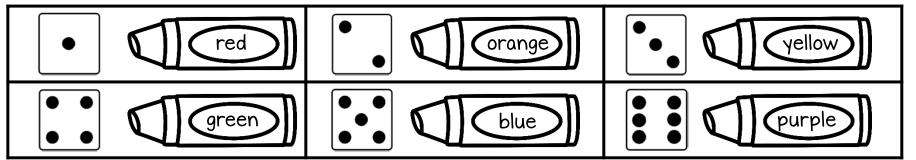
Write the word in the color that you rolled. Repeat.



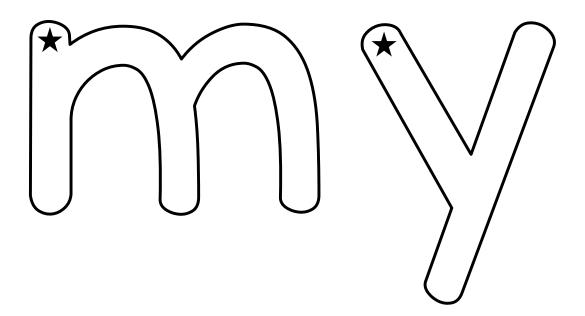




Roll a die.



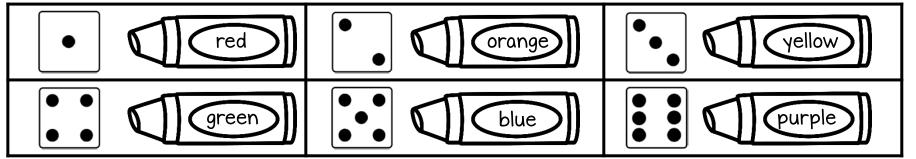
Write the word in the color that you rolled. Repeat.




©www.thisreadingmama.com





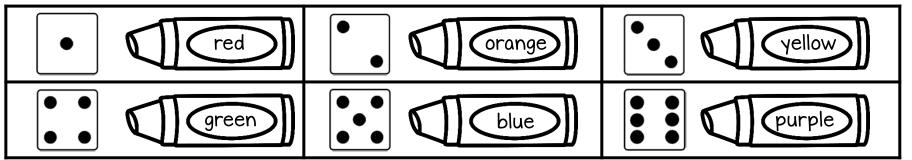









Roll a die.



Write the word in the color that you rolled. Repeat.

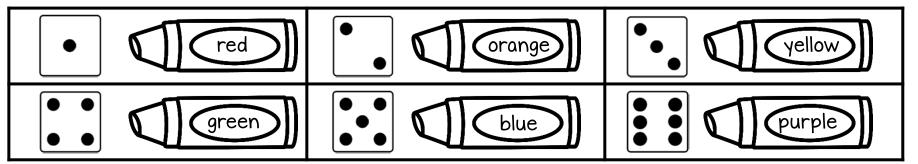


©www.thisreadingmama.com






Roll a die.



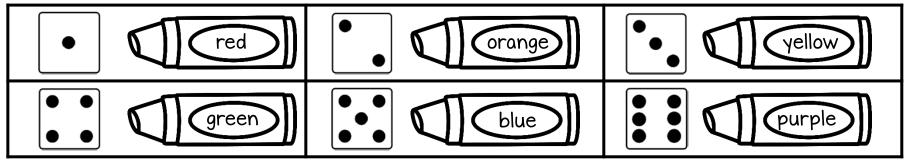
Write the word in the color that you rolled. Repeat.








Roll a die.



Write the word in the color that you rolled. Repeat.



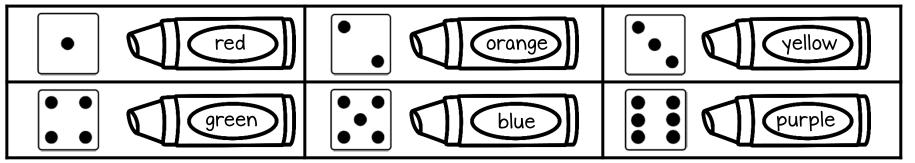
©www.thisreadingmama.com






WARE THE PROPERTY OF THE PROPE

Roll a die.



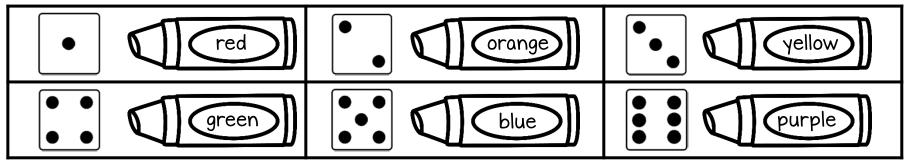
Write the word in the color that you rolled. Repeat.




©www.thisreadingmama.com






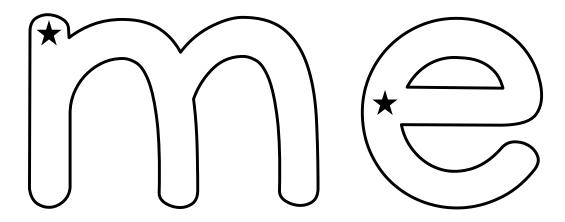













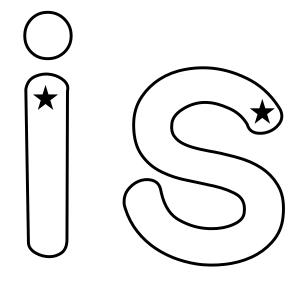




Roll a die.



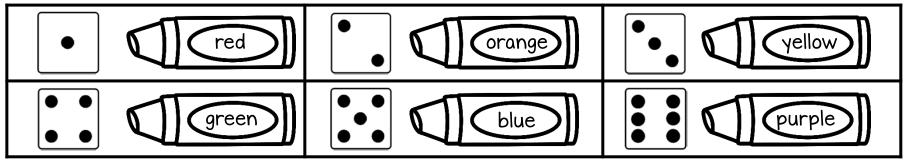
Write the word in the color that you rolled. Repeat.



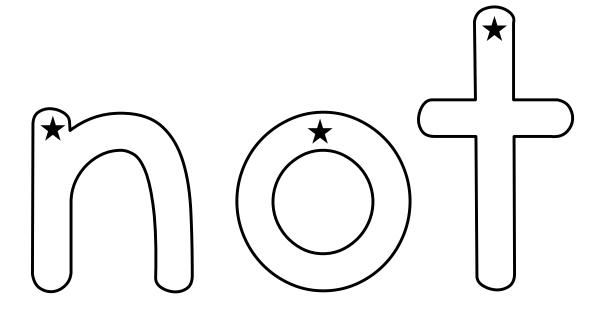




Roll a die.



Write the word in the color that you rolled. Repeat.

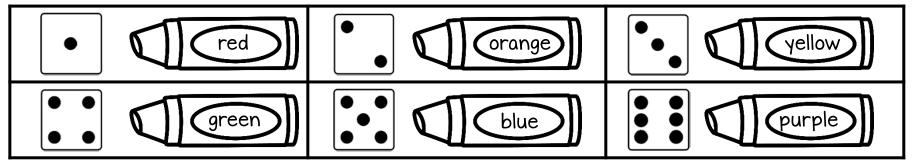


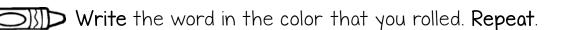
©www.thisreadingmama.com






Roll a die.









©www.thisreadingmama.com















Roll a die.




Write the word in the color that you rolled. Repeat.




©www.thisreadingmama.com



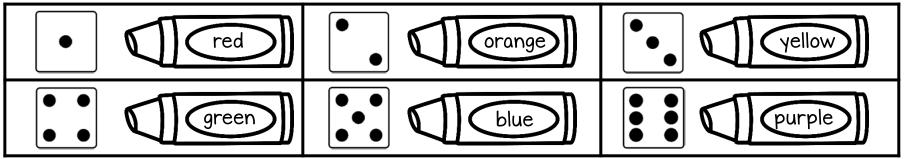











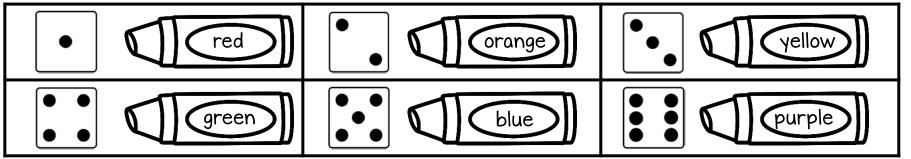









Roll a die.



Write the word in the color that you rolled. Repeat.




©www.thisreadingmama.com

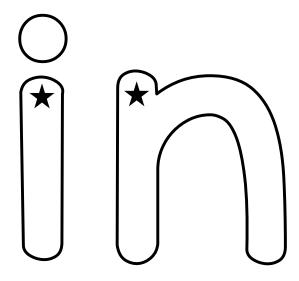




Roll a die.



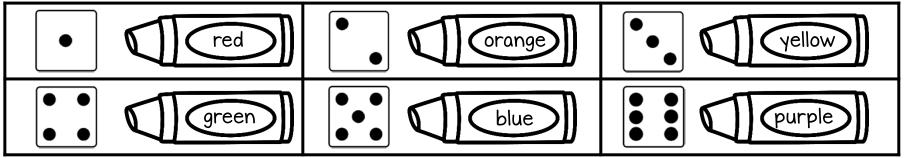
Write the word in the color that you rolled. Repeat.



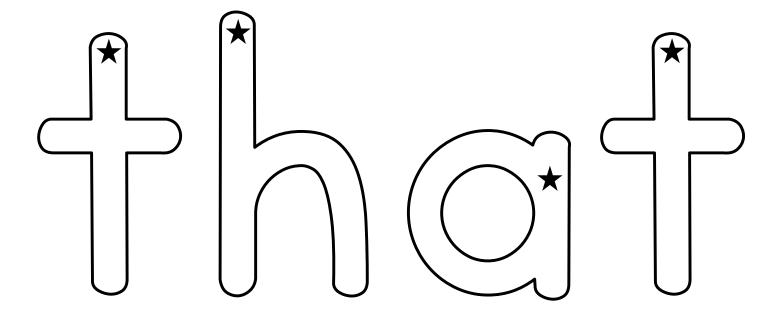




Roll a die.



Write the word in the color that you rolled. Repeat.

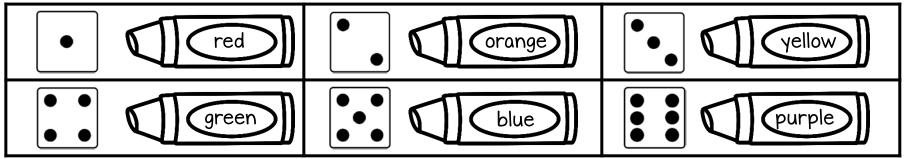


©www.thisreadingmama.com

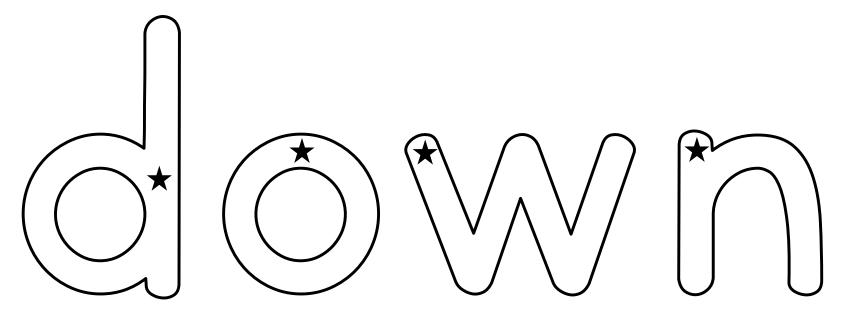




Roll a die.



Write the word in the color that you rolled. Repeat.




©www.thisreadingmama.com






WARE THE PROPERTY OF THE PROPE

Roll a die.



Write the word in the color that you rolled. Repeat.



©www.thisreadingmama.com









