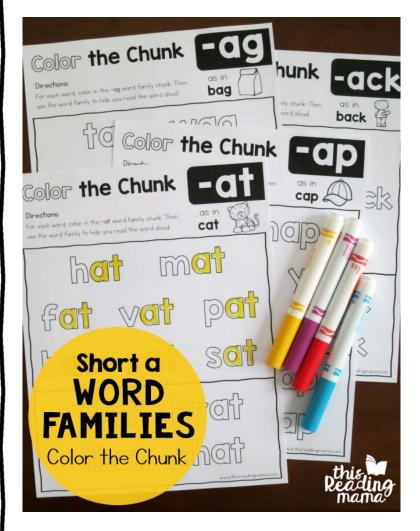
ă Word Families



These <u>Color the Chunk Short a Word</u>
<u>Family Pages</u> are a great way to help
beginning or struggling readers use
word chunks to read words.

This pack includes 2 levels of word family work.

Level I: pp. 3-10

Level 2: pp. 11-18

Find all our color the chunk phonics pages <u>HERE</u>.

Clip art & fonts by:





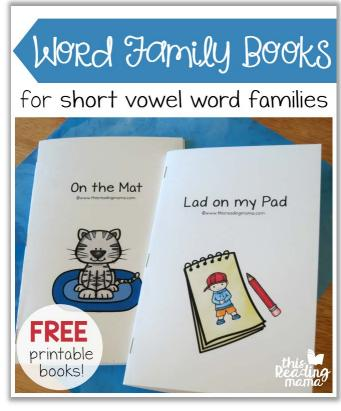




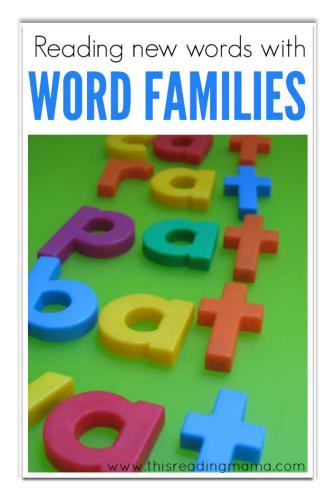
Terms of Use: This printable pack was created for you to use at home with your child/students or with multiple children in *your* classroom or tutoring setting. Please *do not* share between classroom teachers, sell, host, reproduce, giveaway, or store on any other site (including a blog, Facebook, 4Shared, Dropbox, Amazon Inspire, etc.). Thank you!

You Might Also Like

Click on each image to see the resource!







Let's Connect!

Blog: <u>www.thisreadingmama.com</u>

Subscribe to my Newsletter: <u>HERE</u>

TpT: /This-Reading-Mama

Facebook: /thisreadingmama

Pinterest: /thisreadingmama


Twitter: othisreadingmama

Email: becky@thisreadingmama.com

Color the Chunk Level

- I. Color the chunk.
- 2. Read the words.

Below the line, I've included challenge words that have blends or digraphs. Try them WITH your learners.





Directions:

For each word, color in the **-at** word family chunk. Then use the word family to help you read the word aloud.

as in



hof

moth

FOT

SOH

Thot

Chat



Directions:

For each word, color in the **-ad** word family chunk. Then use the word family to help you read the word aloud.

as in mad

SOO

fod

Thee



Directions:

For each word, color in the -ag word family chunk. Then use the word family to help you read the word aloud.

as in **bag**



100

SO 9

Z09

flog

SNOG

-an

Directions:

For each word, color in the **-an** word family chunk. Then use the word family to help you read the word aloud.

as in **man**



COM

fon

fon

Jon

CON

Thom

SCON



Directions:

For each word, color in the -ap word family chunk. Then use the word family to help you read the word aloud.

as in Cap

gap fap map

ZOP [OP SOP

 Clop
 Flop

 Slop
 frop

Directions:

For each word, color in the -ack word family chunk. Then use the word family to help you read the word aloud.

as in back



SOCK FOCK

fack lack

5000

-ash

Directions:

For each word, color in the **-ash** word family chunk. Then use the word family to help you read the word aloud.

as in lash

cash dash

sash hash bash


mash rash

fresh elesh flosh erosh

Color the Chunk Level 2

- I. Color the chunk.
- 2. Read the words.
- 3. Circle only the real words.

Below the line, I've included challenge words that have blends or digraphs. Try them WITH your learners.



Directions:

For each word, color in the **-at** chunk. Use the word family to help you read each word. Circle only the real words.



as in **cat**



hoff

ZOT

fot

SON

yot

met

jof

Flot

draf

SNQ1

that

Directions:

For each word, color in the **-ad** chunk. Use the word family to help you read each word. Circle only the real words.



as in mad

SOO

YOO

fod

hod

fod

prod

900

Directions:

For each word, color in the **-ag** chunk. Use the word family to help you read each word. Circle only the real words.



as in **bag**



C00

Z00

909

fag

Y09

SO(9)

[20] [20]

Directions:

For each word, color in the **-an** chunk. Use the word family to help you read each word. Circle only the real words.



as in **man**



ron

90n

VON

ZON

CON

ton

PON

WON

fan

Jan

boln

thon Aom

Shein

SCON

Directions:

For each word, color in the **-ap** chunk. Use the word family to help you read each word. Circle only the real words.

-dp

as in

cap



\(\text{Op} \)

fop)

MOP

SOP

ZOP

900

FOP

shap

frop

Directions:

For each word, color in the **-ack** chunk. Use the word family to help you read each word. Circle only the real words.



as in **back**



jack fack
dack hack sack
Zack wack rack
lack pack vack

grack quack black spack

Directions:

For each word, color in the **-ash** chunk. Use the word family to help you read each word. Circle only the real words.

-ash

as in lash



hash tash mash fash bash cash rash gash yash sash zash dash

flash crash snosh frosh