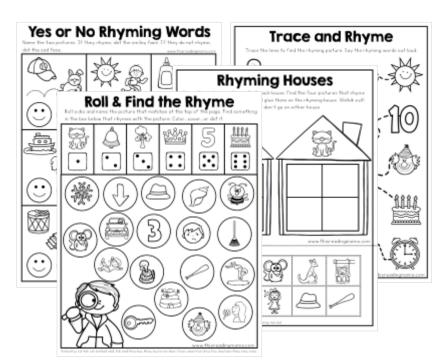
### NO PREP Rhyming Activity Pages

This freebie is **for subscribers ONLY**. Please encourage others to subscribe to my newsletter to get a copy for themselves. You <u>do not</u> have permission to share this PDF with others. Thank you for your honesty!



#### What's Included?

- p. 3 Roll & Find the Rhyme Pages
- p. 6 Yes or No Rhyming Words
- p. 8 Rhyming Houses
- p. Il Trace & Rhyme Pages

Terms of Use: This printable pack was created for you to use at home with your child(ren) or with multiple children in a classroom/ tutoring setting. Please do not sell, host, reproduce, giveaway, or store on any other site (including a blog, Facebook, 4Shared, Dropbox, Amazon Inspire, etc.). Thank you!

#### Clip art & fonts by:







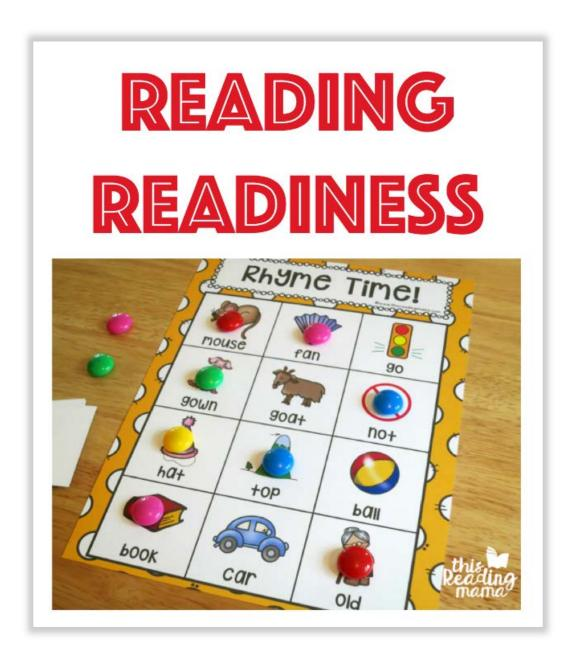







### MORE Reading Readiness

Find all our <u>Reading Readiness freebies</u> from the blog including rhyming, syllables, and phonemes!



### Roll & Find the Rhyme Roll a die and name the picture that matches at the top of the page. Find something

in the box below that rhymes with the picture. Color, cover, or dot it.




# Roll & Find the Rhyme Roll a die and name the picture that matches at the top of the page. Find something

in the box below that rhymes with the picture. Color, cover, or dot it.




# Roll & Find the Rhyme Roll a die and name the picture that matches at the top of the page. Find something

in the box below that rhymes with the picture. Color, cover, or dot it.



# Yes or No Rhyming Words Name the two pictures. If they rhyme, dot the smiley face. If they do not rhyme,


dot the sad face.



icture Key: cap/hop, sun/run, glue/hay, boat/goat, crown/can,jet/net, drum/gum, bat/pot, key/kangaroo

# Yes or No Rhyming Words Name the two pictures. If they rhyme, dot the smiley face. If they do not rhyme,

dot the sad face.



#### **Rhyming Houses**


Name the picture on the roof of each house. Find the four pictures that rhyme with the picture. Cut them out and glue them on the rhyming house. Watch out! There are two extra pictures that don't go on either house.



Picture Key: mat, ring, rat, kangaroo, swing, wing, can, sing, hat, bat

#### **Rhyming Houses**


Name the picture on the roof of each house. Find the four pictures that rhyme with the picture. Cut them out and glue them on the rhyming house. Watch out! There are two extra pictures that don't go on either house.



Picture Key: rock, lock, flake, block, cake, sneeze, lake, sock, rake, cloud

### **Rhyming Houses**


Name the picture on the roof of each house. Find the four pictures that rhyme with the picture. Cut them out and glue them on the rhyming house. Watch out! There are two extra pictures that don't go on either house.



Picture Key: sheep, pair, sweep, sled, jeep, hair, chain, underwear, beep, bear

### Trace and Rhyme

Trace the lines to find the rhyming picture. Say the rhyming words out loud.



#### Trace and Rhyme

Trace the lines to find the rhyming picture. Say the rhyming words out loud.

