# E-DROP RULE

Read the post & watch the training video! <u>https://thisreadingmama.com/the-e-drop-rule/</u>

Use these simple Read & Add and Read & Divide pages to help your learners with the *e*-drop rule.

#### 

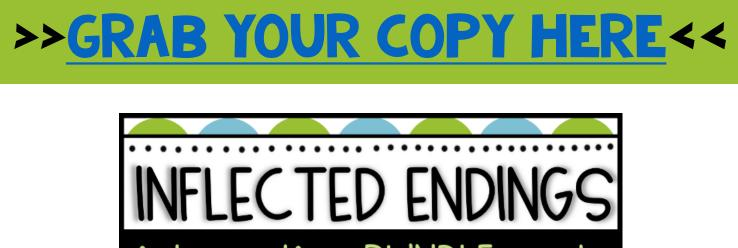
e F	-d, <b>2U</b>	r	o E	0
Training Video PLUS Free Printables!	34/24			•
READ & ADD	ng adiliai, drop the	ſ	READ	& ADD
bake + er peek	READ & Read each word. Divide it into the base word and the	DIVIDE	pride + ful	chose + en
time + ed dish	eating +	hopi	rust + ed	make + ing
hope + ful write	hated +	kick	dive + ing	home + s
froze + en fine	shouted +	bike	cute + ness	bike + er
back + ed smoke	traded	usii	use + es	look + ing
name + ing rude	fastest	tap	dish + ful	hope + ed
this	Read	ing	man	Reservices and

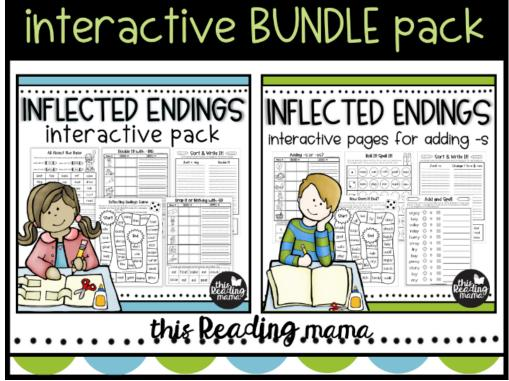
©www.thisreadingmama.com

**Terms of Use:** This printable pack was created for you to use at home with your child(ren) or with multiple children in a SINGLE classroom/tutoring setting. Please **do not** share this file between classrooms. Instead, encourage others to visit my blog to get their own copy. Please **do not** sell, host, share, reproduce, giveaway, or store on any other site (including a blog, Facebook, 4Shared, Dropbox, Amazon Inspire, etc.). Thank you!

#### You'll LOVE this **EASY-TO-USE RESOURCE** for teaching the rules of adding inflected endings to words.

There are interactive activities, NO PREP pages, games, word sorts, and spelling activities for adding inflected endings to words.





**READ & ADD** e-drop words

#### READ & ADD

Look at the base word. If it I- ends in a silent *e* and 2- a vowel suffix is being added, drop the *e*. If either of these two things is not true, just add the suffix. Spell each word on the line.

bake + er	peek + ing
time + ed	dish + es
hope + ful	write + er
froze + en	fine + est
back + ed	smoke + ing
name + ing	rude + ly

#### **READ & ADD**

Look at the base word. If it I- ends in a silent *e* and 2- a vowel suffix is being added, drop the *e*. If either of these two things is not true, just add the suffix. Spell each word on the line.

pride + ful	chose + en
rust + ed	make + ing
dive + ing	home + s
cute + ness	bike + er
use + es	look + ing
dish + ful	hope + ed

#### **READ & ADD**

Look at the base word. If it I- ends in a silent *e* and 2- a vowel suffix is being added, drop the *e*. If either of these two things is not true, just add the suffix. Spell each word on the line.

live + ing	fade + ed
wink + ed	use + ful
serve + er	fit + ness
dance + es	rest + ed
bad + ly	skate + er
prove + en	smell + ed

**READ & DIVIDE** e-drop words

### **READ & DIVIDE**

Read each word. Divide it into the base word and the suffix. Remember to add the silent *e* back to the base words that need it.

The base words that need the	
eating	hoping
+	<b>+</b>
hated	kicking
+	+
shouted	biker
+	+
traded	using
<b>+</b>	<b>+</b>
fastest	taped
+	+
dozing	helper
<b>+</b>	<b>+</b>

## **READ & DIVIDE**

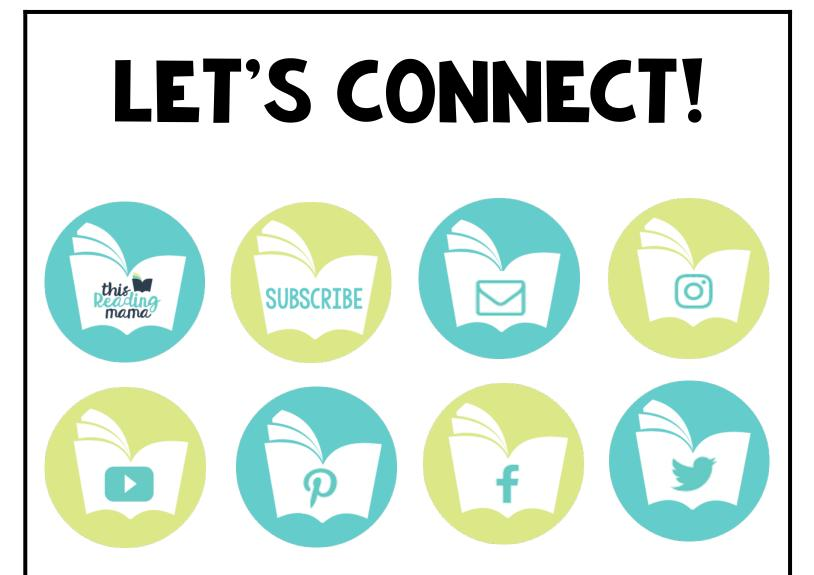
Read each word. Divide it into the base word and the suffix. Remember to add the silent *e* back to the base words that need it.

blamed	thickness
+	+
piling	cutely
+	+
stomping	safest
<b>+</b>	+
ruling	cranes
+	<b>+</b>
wisely	themed
+	+
careless	driver
<b>+</b>	<b> +</b>

## **READ & DIVIDE**

Read each word. Divide it into the base word and the suffix. Remember to add the silent *e* back to the base words that need it.

timely	smiled
, +	<b>+</b>
closeness	writer
+	+
punched	tuning
+	+
shaver	rudeness
+	+
zoned	asking
+	+
catcher	waken
+	+



## CLIP ART & FONTS BY:





